APOLLO TYRES LTD

7 Institutional Area, Sector 32, Gurgaon 122001, Haryana, India

T: +91 124 2383002 F: +91 124 2383021 apollotyres.com



ATL/SEC/21

September 13, 2017

The Secretary, BSE Ltd. Phiroze Jeejeebhoy Towers, Dalal Street, Mumbai – 400001.	The Secretary, National Stock Exchange of India Ltd, Exchange Plaza, Bandra-Kurla Complex, Bandra (E), Mumbai - 400 051
---	---

Non Deal Road Show - Presentation

Dear Sirs,

Pursuant to Regulation 30(6) and 46(2) of the SEBI (Listing Obligations and Disclosure Requirements) Regulations, 2015, please find attached herewith the presentation to be shared at the following "Non Deal Road Show" in which the Company will participate:

Day/Date	Road show organized by	Place
September 13-15, 2017	UBS	Mumbai

The presentation is also available on the website of the Company i.e www.apollotyres.com.

This is for your information and records.

Thanking You

Yours Sincerely
For APOLLO TYRES LTD

Jeema thopas

(SEEMA THAPAR)
Company Secretary





MANAGEMENT PRESENTATION

September 2017

DISCLAIMER



These materials have been prepared by Apollo Tyres Limited together with its subsidiaries (the "Company"), are for informational purposes only and do not constitute a prospectus or an offer document, or form part of an offer, solicitation or invitation of any offer to purchase or subscribe for any securities of the Company in any jurisdiction, nor should these materials or any part thereof form the basis of, or be relied upon in any connection with, any contract, commitment or investment decision whatsoever.

These materials have not been independently verified. No representation or warranty, expressed or implied, is made and no reliance should be placed on the accuracy, fairness or completeness of the information presented or contained in these materials. None of the Company or any of its directors, officers, affiliates, advisers or representatives accepts any liability whatsoever for any loss howsoever arising from any information presented or contained in these materials. The information presented or contained in these materials is subject to change without notice and its accuracy is not guaranteed.

These materials contain statements that constitute forward-looking or belief statements. These statements include descriptions regarding the intent, belief or current expectations of the Company or its management and information currently available with them including with respect to the consolidated results of operations and financial condition of the Company. These statements can be recognized by the use of words such as "expects," "plans," "will," "estimates," "projects," "believes," "intends," or words of similar meaning. Such forward-looking statements are not guarantees of future performance and involve risks and uncertainties, and actual results may differ from those in the forward-looking statements as a result of various factors and assumptions. Neither the Company nor any of its advisors or representatives, on behalf of the Company assumes any responsibility or obligation to update or revise forward-looking statements to reflect future events or circumstances.

In no event shall the Company be responsible to any person or entity for any loss or damage, whether direct, incidental, consequential or otherwise, arising out of access or use or dissemination of information contained in this presentation, including, but not limited to, loss of profits. You acknowledge that you will be solely responsible for your own assessment of the market and the market position of the Company and that you will conduct your own analysis and be solely responsible for forming your own view of the potential future performance of the business of the Company.

No representation, warranty, guarantee or undertaking (express or implied) is made as to, and no reliance should be placed on, the accuracy, completeness or correctness of any information, including any projections, estimates, targets and opinions, contained herein, and no liability whatsoever is accepted as to any errors, omissions or misstatements contained herein and, accordingly, none of the Company, its advisors and representative and any of its or their affiliates, officers, directors, employees or agents, and anyone acting on behalf of such persons accepts any responsibility or liability whatsoever, in negligence or otherwise, for any loss or damage, direct, indirect, consequential or otherwise arising directly or indirectly from use of this presentation or its contents or otherwise arising in connection therewith.

This presentation includes certain industry data and projections that have been obtained from industry publications and surveys. Industry publications and surveys and forecasts generally state that the information contained therein has been obtained from sources believed to be reliable, but there is no assurance that the information is accurate or complete. Neither the Company nor any of its advisors or representatives have independently verified any of the data from third-party sources or ascertained the underlying economic assumptions relied upon therein. All industry data and projections contained in this presentation are based on data obtained from the sources cited and involve significant elements of subjective judgment and analysis, which may or may not be correct. For the reasons mentioned above, you should not rely in any way on any of the projections contained in this presentation for any purpose.

The distribution of these materials in certain jurisdictions may be restricted by law and persons into whose possession these materials comes should inform themselves about and observe any such restrictions.

THIS PRESENTATION AND INFORMATION CONTAINED HERE IS NOT INTENDED FOR PUBLICATION OR DISTRIBUTION IN, AND DOES NOT CONSTITUTE AN OFFER OF SECURITIES IN, THE UNITED STATES. NO SECURITIES OF THE COMPANY HAVE BEEN OR WILL BE REGISTERED UNDER THE U.S. SECURITIES ACT OF 1933, AS AMENDED, OR WITH ANY SECURITY REGULATORY AUTHORITY OF ANY STATE OR OTHER JURISDICTION OF THE UNITED STATES AND, ACCORDINGLY, MAY NOT BE OFFERED, SOLD, PLEDGED OR OTHERWISE TRANSFERRED WITHIN THE UNITED STATES EXCEPT PURSUANT TO AN EXEMPTION FROM REGISTRATION UNDER THE SECURITIES ACT OR PURSUANT TO AN EFFECTIVE REGISTRATION UNDER THE SECURITIES ACT AND/OR ANY APPLICABLE U.S. STATE OR LOCAL SECURITIES LAWS.

By accessing this presentation, you accept that this disclaimer and any claims arising out of the use of the information from this presentation shall be governed by the laws of India and only the courts in New Delhi, India, and no other courts, shall have jurisdiction over the same.

TABLE OF CONTENTS



		Page #
1	INTRODUCTION	4
2	INDUSTRY OVERVIEW	9
3	COMPANY STRENGTHS	12
4	FINANCIAL OVERVIEW	25
5	KEY STRATEGIES	28
6	APPENDIX	30

VISION AND VALUES





The following are the values we strive to adhere to

Customer first

We believe that our customers and those whom they serve are central to everything we do

Business ethics

We act with integrity

Care for society

We actively participate in our local communities to address health, safety, environment and community needs

Empowerment

We take ownership for our actions and responsibility for results

Communicate openly

We are open and transparent in our communication across geographies and levels

One family

We celebrate our oneness through building trusting relations, respect for diversity and passion towards common goals

COMPANY SNAPSHOT

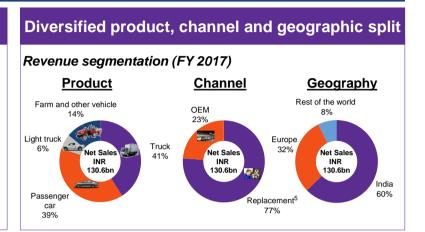


One of the leading tyre companies in India with global presence

Global tyre company

- One of the leading tyre companies in India
- Wide footprint outside India with products exported globally to more than 100 countries
- 4 manufacturing plants in India Oragadam (Tamil Nadu), Limda (Gujarat), Perambra (Kerala) & Kalamassery (Kerala)
- 2 manufacturing plants in Europe Enschede (Netherlands) & Gyöngyöshalász (Hungary)
- As of June 30, 2017 had 15,850¹ employees

Broad product portfolio	
Vehicle	
Trucks (heavy commercial vehicles and buses)	✓
Passenger cars (cars, SUVs, vans)	\checkmark
Light trucks (light commercial vehicles and small commercial vehicles)	✓
Farm and other vehicles (agricultural vehicles, OHV and specialty vehicles)	✓
Two wheelers	✓



apollo

Well known brands







Source: Company information	
Notes:	

1. Includes contractual workers

Net of excise

Strong financials

(INRbn)	FY 2017	3MFY 2018
Net sales ²	130.6	32.6
EBITDA ³	18.5	2.7
EBITDA ³ margin (%)	14.1	8.4
Net profit	11.0	0.9

- 3. EBITDA excludes other income & exceptional items
- As of June 30, 2017 (Source: BSE)

Others 17% Promoter & Promoter Group 44%

Includes exports

REGIONAL OVERVIEW



Diversified product portfolio across geographies

	India		Europe		Other geographies	
Brands	apollo Ka	IZIN RES	apollo	WEDESTEIN	apollo	VREDESTEIN
Product portfolio	 Tyres for commercial vehicles, farm vehicles (agricultural, off hispeciality vehicles) Recently entered into two segment 	and other ighway and	 Tyres for passenger commercial vehicles and agricultural vehicles Speciality products (Air master) Recent foray into ret platform through acque Reifencom 	, bicycles, industrial cles Space master & ail and online	passenger vehicles Focus on in	ommercial vehicles, vehicles, farm and other ncreasing presence in the AARC and the Middle East
Manufacturing plants and other office locations	 Corporate / India head of Gurgaon, India Manufacturing plants: Of (Tamil Nadu), Limda (Guja Perambra (Kerala) & Kala (Kerala) R&D centre: APMEA - Che Bengaluru² 	ragadam arat), massery	 Europe head office Netherlands Manufacturing plan Netherlands and Gyo Hungary R&D centre: Europe Raunheim² 	nts: Enschede, öngyöshalász,	 Sales / ma Bangk Dubai, Kuala Johann Atlanta 	Lumpur, Malaysia nesburg, South Africa
Retail dealer network ¹	~5,300 third party dealers (inc exclusive dealers	•	~5,800 third pa	rty dealers	80 national/ ASEAN49 distribute	arty dealers in Thailand regional distributors in rest of ors in Middle East and Africa C and 5 in Oceania

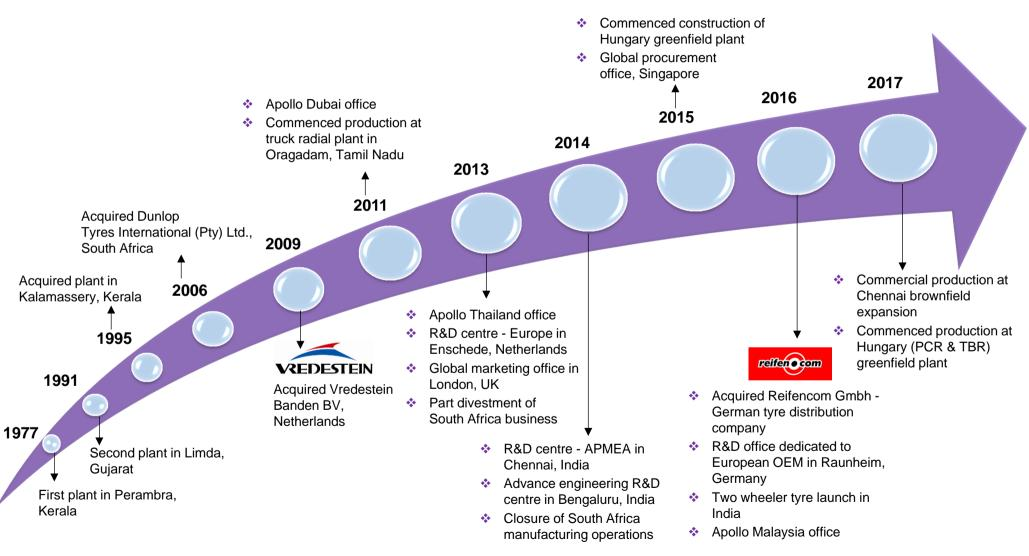
^{1.} As of June 30, 2017

Satellite R&D centres

KEY MILESTONES



Apollo's growth has been driven by a mix of organic and inorganic initiatives



Source: Company information (calendar years)

TABLE OF CONTENTS



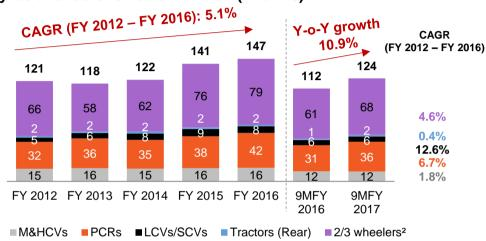
		Page #
1	INTRODUCTION	4
2	INDUSTRY OVERVIEW	9
3	COMPANY STRENGTHS	12
4	FINANCIAL OVERVIEW	25
5	KEY STRATEGIES	28
6	APPENDIX	30

INDUSTRY DYNAMICS – INDIAN TYRE SECTOR



Sizeable industry...

Tyres available for sale in India¹ (m units)



Source: ATMA

Years Gone By

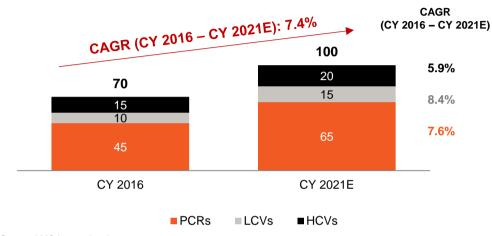
- Due to softer economic growth, the tyre industry witnessed modest growth from FY 2012 to FY 2016
- Tyres available for sale in India grew at a CAGR of 5.1% between FY 2012 and FY 2016
- The passenger car tyre segment witnessed significant growth registering a CAGR of 6.7% between FY 2012 and FY 2016

Notes:

- Domestic production + Imports Exports
- 2. Includes two wheeler scooters, three wheeler scooters and motorcycles/mopeds
- Rounded-off to the nearest 0. 5 and 10
- 4. Administrative system set up by Government of India to determine salaries of government employees

...with positive growth outlook

Tyre sales in India (m units)³



Source: LMC International

Looking Ahead

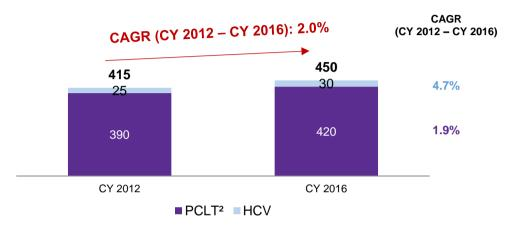
- Economic recovery and increase in vehicle production are expected to drive growth in both replacement and OEM tyre sales
- Higher wages and salaries driven by the 7th pay commission⁴ and higher rural incomes are expected to drive demand
- Government's focus on infrastructure development, better fleet utilization and shift towards larger trucks with more number of tyres are expected to drive CV demand
- PCR tyre sales is expected to grow at a CAGR of 7.6% between CY 2016 and CY 2021 backed by robust GDP growth, improving purchasing power and Government boost to road infrastructure

INDUSTRY DYNAMICS – EUROPEAN TYRE SECTOR



Steady growth trend...

Tyre sales in Europe (m units)¹



Source: LMC International, Eurostat

Years Gone By

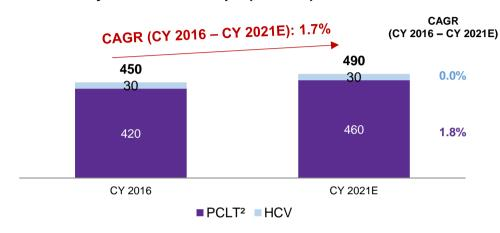
- European tyre market is one of the largest tyre markets in the world and is primarily focused on high and ultra-high performance tyres, such as winter tyres, run flat tyres, energy efficient and high speed rating tyres
- The European market is dominated by the PCLT segment which comprised ~93% of the total industry revenue in CY 2016
- Western Europe is the largest tyre market within Europe contributing more than 70% of the total European tyre volumes³ in CY 2016

Notes:

- 1. Rounded-off to the nearest 0, 5 and 10
- Comprises passenger cars and light commercial vehicles
- 3. Comprises passenger cars, light commercial vehicles and heavy commercial vehicle sales

...expected to continue

Estimated tyre sales in Europe (m units)¹



Source: LMC International

Looking Ahead

- The European market is on track for recovery with revival in major markets like Germany
- PCLT sales is expected to grow at a CAGR of 1.8% from CY 2016 to CY 2021
 - The growth in demand will be supported by increased private consumption, improving labour market and growing real disposable income
- Stricter labelling laws in Europe expected to keep Chinese imports under check and support domestic production

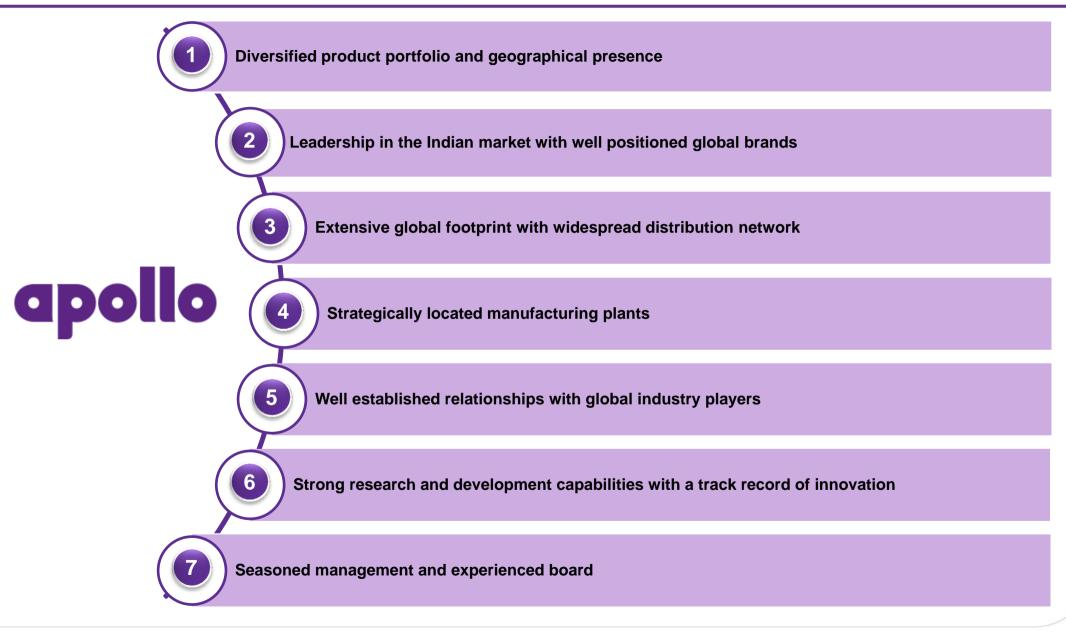
TABLE OF CONTENTS



		Page #
1	INTRODUCTION	4
2	INDUSTRY OVERVIEW	9
3	COMPANY STRENGTHS	12
4	FINANCIAL OVERVIEW	25
5	KEY STRATEGIES	28
6	APPENDIX	30

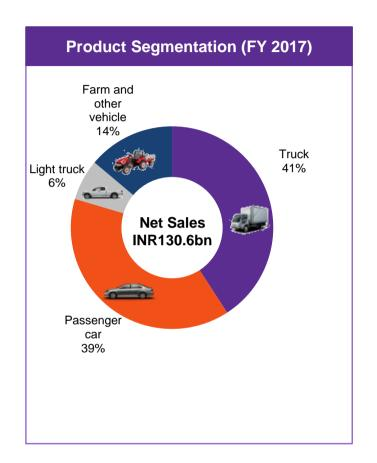
COMPANY STRENGTHS

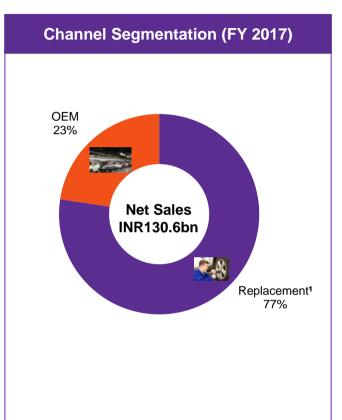


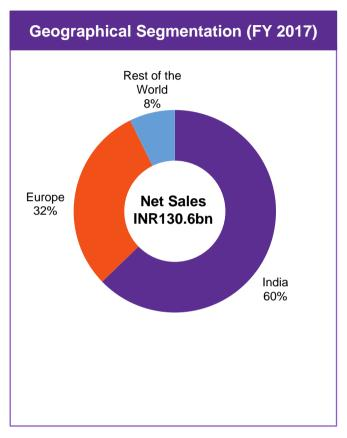


DIVERSIFIED PRODUCT PORTFOLIO AND GEOGRAPHICAL PRESENCE









High proportion of revenue from stable and high margin segments of the industry

Source: Company information Note:

1 Includes exports

LEADERSHIP IN THE INDIAN MARKET...





One of the leading players in India with significant market share across product categories

Source: Company estimates based on 9MFY 2017 ATMA data. Based on domestic availability (domestic production + imports - exports)



...WITH WELL POSITIONED GLOBAL BRANDS



Pricing segment	Brand	Primary geography	UHP and winter tyres	Passenger car tyres	Commercial vehicle (Truck & LCV) tyres	Farm vehicle tyres	Off highway vehicle tyres	Bicycle tyres	Two wheeler tyres
Тор	VREDESTEIN	Europe	√	√		✓	√	√	
Medium	apollo	India, Europe	√	√	√	√	√		√
Others	KAIZEN Tyres	India			√				



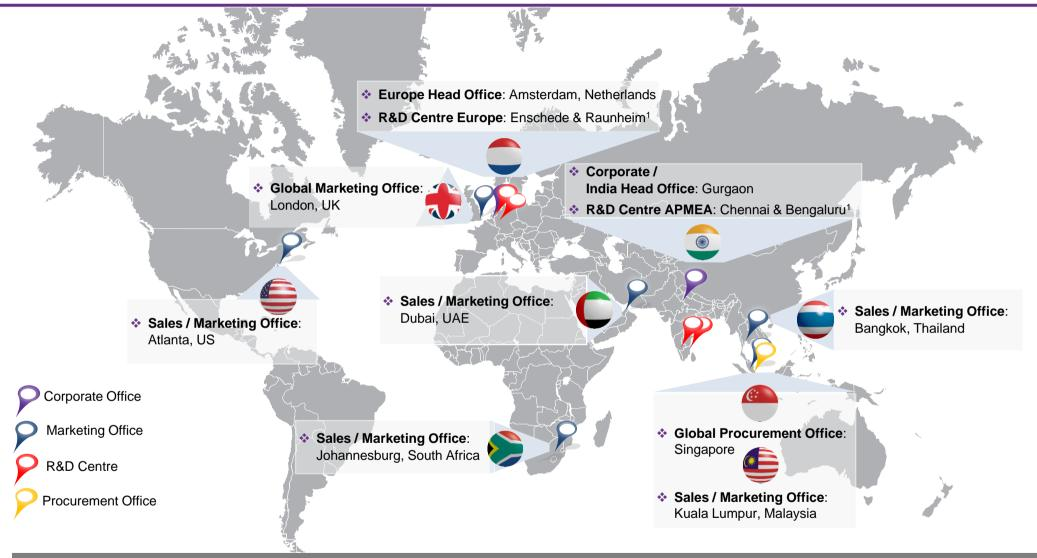
Manchester United

- Formed a branding tie-up with Manchester United Football Club in 2013
- Starting with a few European countries, the tie-up is now global

Multi-brand strategy across different segments

EXTENSIVE GLOBAL FOOTPRINT...





Global presence in line with our vision of being a significant multinational player

Source: Company information

1. Satellite R&D centres

...WITH WIDESPREAD DISTRIBUTION NETWORK



India



Europe



Other geographies

Extensive distribution network in India¹

- ~5,300 third party dealers (including ~1,700 exclusive dealers)
- 150 sales, service and stocking points
- 11 regional offices
- Wide specialist network: Apollo Super Zone, Apollo Zone, Apollo Commercial Vehicle Zone, Apollo Point

Distribution network across Europe¹

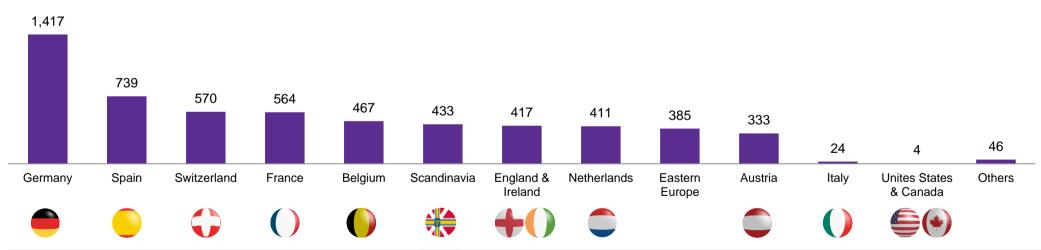
- ❖ ~5,800 third party dealers in Europe
- Further enhanced presence through acquisition of Reifencom which has 37 stores with access to 2,500 assembly partners across Germany

Expanding distribution network¹

- 140 third party dealers in Thailand
- 80 national/regional distributors in rest of ASEAN
- 49 distributors in Middle East and Africa, 10 in SAARC and 5 in Oceania
- Focus on increasing presence in the ASEAN, SAARC and the Middle East markets

Apollo Vredestein distribution network

No. of retail outlets1

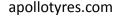


Longstanding relationship with the dealers is a key competitive strength for Apollo

Source: Company information

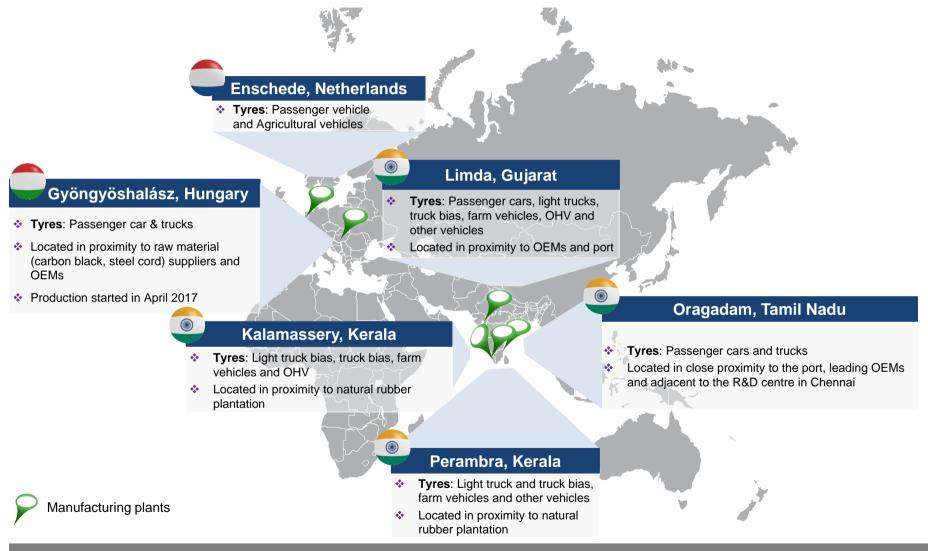
note:

As of June 30, 2017



STRATEGICALLY LOCATED MANUFACTURING PLANTS



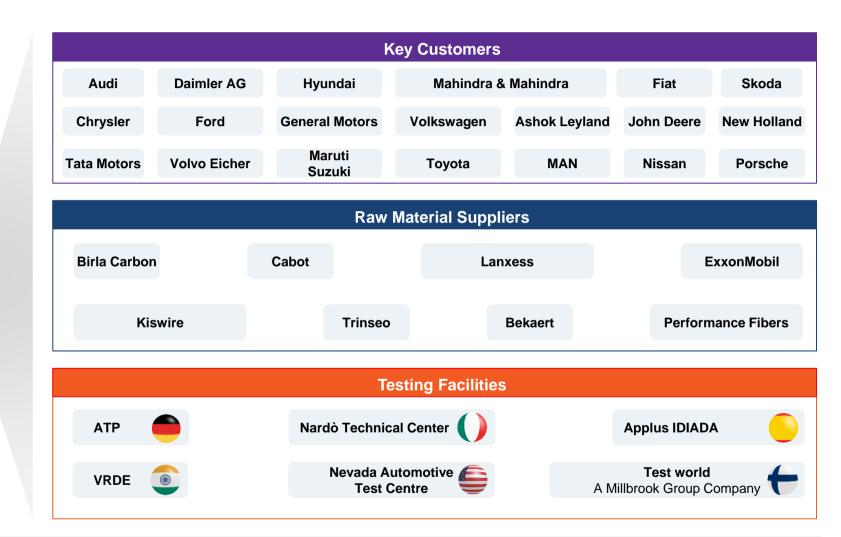


Strategically located manufacturing plants enhance operational efficiency

WELL ESTABLISHED RELATIONSHIPS WITH GLOBAL INDUSTRY PLAYERS







Strong relationships with leading OEMs, raw material suppliers and testing facilities

STRONG RESEARCH AND DEVELOPMENT CAPABILITIES...



R&D Centre, APMEA, Chennai, India

- Focused on commercial vehicle, passenger vehicle, off-road and two wheeler tyres
- * R&D focus helped establish leadership position in PCR OEM segment in India
- Focus on developing low rolling resistance and cut chip resistance tyres

R&D Centre, Europe, Enschede, Netherlands

- Focused on passenger vehicle tyres
- Developed "Space Master", a collapsible spare tyre for high end cars
- Launched "Air Master", a variable front spoiler made with a special rubber compound for use in sports cars

Satellite R&D Centres, Raunheim, Germany and Bengaluru, India

- Recently established two satellite R&D centres in Raunheim, Germany and Bengaluru, India
- The R&D centre in Bengaluru focuses on development of advanced solutions for tyre performance
- The R&D centre in Raunheim, Germany, is working towards developing "Apollo" and "Vredestein" products for leading German OEMs

- Focus on new product development to grow market share
- Emphasis on sustainability and conservation
- Research for new transportation solutions with low impact on environment
- Currently exploring the feasibility of usage of alternate materials to natural rubber including the use of recycled materials
- Partnership with various research institutes, universities & OEM partners across the world

Commitment to achieve technological leadership



6 ...WITH A TRACK RECORD OF INNOVATION



Strong research and development capabilities









Recent tests demonstrate high quality of products







Technological innovations









Space master

Striving to develop innovative and high quality products to meet customer demands



SEASONED MANAGEMENT AND EXPERIENCED BOARD (1/2)



Board of Directors



Onkar S Kanwar - Chairman & Managing Director

- Accomplished business professional with over four decades of experience
- Served as the President of FICCI and Chairman of the Automotive Tyre Manufacturers' Association in the past
- Presently the Chairman of BRICS Business Council, India



Neeraj Kanwar - Vice Chairman & Managing Director

- Responsible for driving Apollo Tyres' growth over the years
- Instrumental in successfully pursuing operational efficiency and expanding the business across multiple geographies
- Served as Chairman of the Automotive Tyre Manufacturers' Association in the past



Sunam Sarkar Non-Executive Non-Independent Director



Francesco Gori Non-Executive Non-Independent Director



Robert Steinmetz Non-Executive Non-Independent Director



Dr. S Narayan Non-Executive Independent Director



Vinod Rai Non-Executive Independent Director



Nimesh N Kampani Non-Executive Independent Director



Arun K Purwar Non-Executive Independent Director



Pallavi Shroff Non-Executive Independent Director



Akshay Chudasama Non-Executive Independent Director



Vikram S Mehta Non-Executive Independent Director



Gen Bikram Singh (Retd.) Non-Executive Independent Director



Paul Antony Nominee Director (Govt. of Kerala)

Reputed board with diversified experience



SEASONED MANAGEMENT AND EXPERIENCED BOARD (2/2)



Management Board



Onkar S Kanwar Chairman & Managing Director



Neeraj Kanwar Vice Chairman & Managing Director



Sunam Sarkar President & Chief Business Officer



Robert Steinmetz Advisor



P K Mohamed Chief Advisor, R&D



Markus Korsten Chief Manufacturing Officer



Gaurav Kumar Chief Financial Officer



Satish Sharma President, APMEA



Francesco Gori Advisor



Daniele Lorenzetti Chief Technology Officer



Pedro Matos Chief Quality Officer



Martha Desmond Chief Human Resources Officer



Mathias Heimann President, Europe



K Prabhakar Chief, Projects



Marco Paracciani Chief Marketing Officer

Global team with long standing experience in the industry

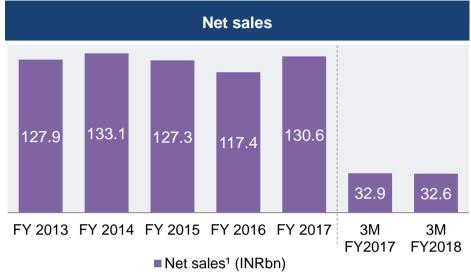
TABLE OF CONTENTS

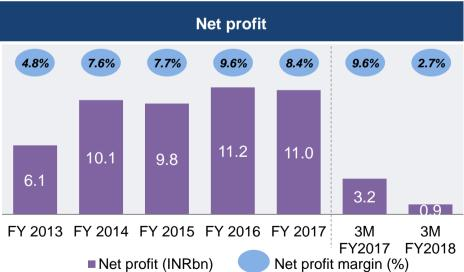


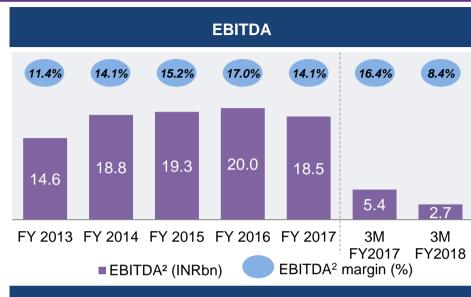
		Page #
1	INTRODUCTION	4
2	INDUSTRY OVERVIEW	9
3	COMPANY STRENGTHS	12
4	FINANCIAL OVERVIEW	25
5	KEY STRATEGIES	28
6	APPENDIX	30

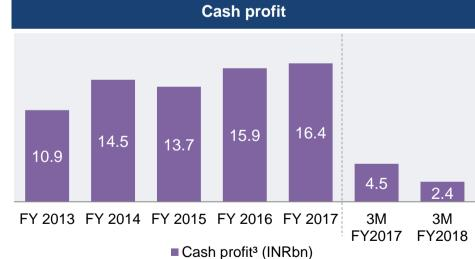
FINANCIAL TRACK RECORD (1/2)









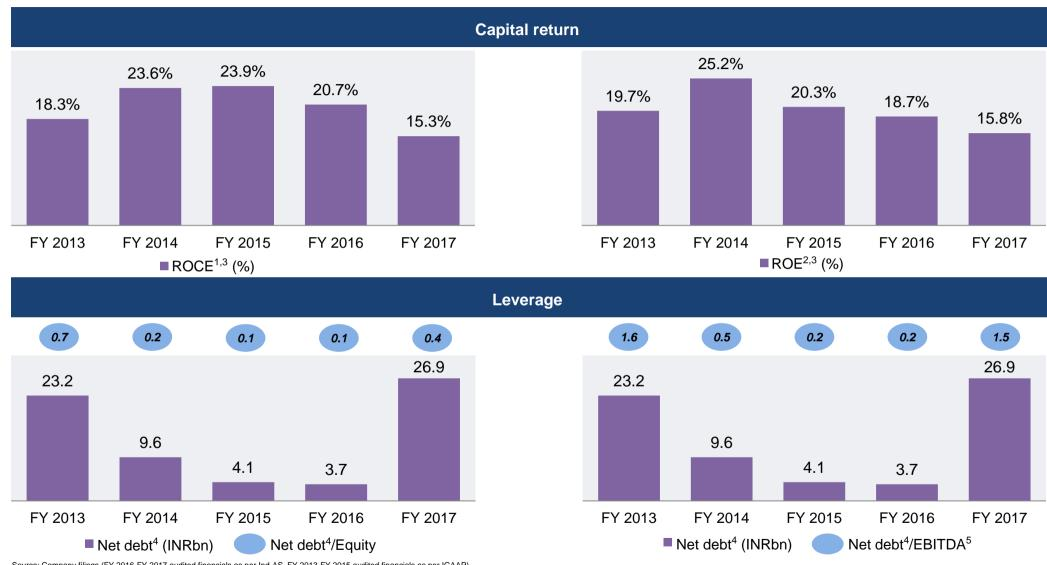


Source: Company filings (3MFY 2018 and 3MFY 2017 unaudited financials as per Ind-AS, FY 2016-FY 2017 audited financials as per Ind-AS, FY 2013-FY 2015 audited financials as per IGAAP) Notes:

- Net of excise
- . EBITDA excludes other income & exceptional items
- Cash profit = Net Profit + Depreciation + Deferred Tax

FINANCIAL TRACK RECORD (2/2)





Source: Company filings (FY 2016-FY 2017 audited financials as per Ind-AS, FY 2013-FY 2015 audited financials as per IGAAP) Notes:

ROE: Profit after tax / average shareholder's equity

FY 2016 and FY 2017 as per the reporting under Ind-AS standards

ROCE: (Profit before exceptional items and tax + Interest) / average capital employed; Average capital employed: average gross
debt + average networth + deferred tax liabilities + derivative liabilities (current & non-current) – deferred tax assets - derivative
assets (current & non-current) of respective and previous financial year

Average capital employed and shareholder's equity for FY 2016 has been calculated using opening and closing of FY 2016 (Ind-AS figures)
 Net debt: Long term debt + short term debt + derivative liabilities (current & non-current) – derivative assets (current & non-current) – cash and cash equivalents – investments in inter corporate deposits – current investments. Derivative assets & liabilities are adjusted in net debt only in

EBITDA excludes other income & exceptional items

TABLE OF CONTENTS



		Page #
1	INTRODUCTION	4
2	INDUSTRY OVERVIEW	9
3	COMPANY STRENGTHS	12
4	FINANCIAL OVERVIEW	25
5	KEY STRATEGIES	28
6	APPENDIX	30

KEY STRATEGIES



Maintain leadership position and grow market share in India

- Positioned to take advantage of the growth in the Indian tyre market
- Doubling truck and bus radial tyres production capacity at Oragadam, Tamil Nadu plant
- Augment capacity at Limda, Gujarat plant
- Optimize the capacity utilization of TBB tyres
- Grow in new product segments

Premiumization in Europe

- Aim to substantially increase the share in the premium segment¹
- Focus to increase market share in premium distribution channels and grow in core markets including Germany, Austria, Switzerland, Netherlands, Belgium and Luxembourg

Improve cost competitiveness

- Establishing cost efficient greenfield project in Hungary
- Scale up operations in India leading to cost optimisation
- Continue to focus on initiatives to reduce costs and improve productivity

Enhance presence in new markets

- Established subsidiaries in UAE, Thailand, Malaysia and South Africa to cater to focus markets and adjacent geographies
- Continue establishing sales and marketing offices in new markets

Grow towards global leadership

- Continue to pursue organic and inorganic growth opportunities in the operating markets and new target markets
- Continue to invest in increasing capacity, enhancing product offerings and expanding distribution network

Continue to focus on R&D initiatives

- Continue to partner with OEMs and other industry participants to address the evolving technological, regulatory and aesthetic requirements of the customers
- Continue to focus on developing products that appeal customer preferences, are technologically advanced and reduce their adverse impact on the environment

Source: Company information

Premium segment includes tyres more than 17"

TABLE OF CONTENTS



		Page #
1	INTRODUCTION	4
2	INDUSTRY OVERVIEW	9
3	COMPANY STRENGTHS	12
4	FINANCIAL OVERVIEW	25
5	KEY STRATEGIES	28
6	APPENDIX	30

LIST OF ABBREVATIONS



APMEA	Asia Pacific Middle East and Africa Group	M&HCV	Medium and Heavy Commercial Vehicles
ASEAN	Association of Southeast Asian Nations	OEM	Original Equipment Manufacturer
ATMA	Automotive Tyre Manufacturers' Association	ОНV	Off Highway Vehicle
BRICS	Brazil, Russia, India, China and South Africa	PCLT	Passenger Car and Light Commercial Vehicle
CV	Commercial Vehicle	PCR	Passenger Car Radials
CY	Calendar Year (January – December)	R&D	Research & Development
DII	Domestic Institutional Investor	ROCE	Return on Capital Employed
EBITDA	Earnings Before Interest, Tax, Depreciation and Amortization	ROE	Return on Equity
FICCI	Federation of Indian Chambers of Commerce	SAARC	South Asian Association for Regional Cooperation
FPI	Foreign Portfolio Investor	SCV	Small Commercial Vehicle
FY	Fiscal Year (April – March)	suv	Sports Utility Vehicle
GDP	Gross Domestic Product	TBB	Truck and Bus Bias
HCV	Heavy Commercial Vehicles	TBR	Truck and Bus Radial
LCV	Light Commercial Vehicles	UHP	Ultra High Performance

apollotyres.com 30

Thanks



http://www.apollotyres.com



7, Institutional Area, Sector 32, Gurgaon 122001



investors@apollotyres.com



Board Line: +91-124-2721-000

